



QUALIFICATIONS PACK - OCCUPATIONAL STANDARDS FOR GEMS & JEWELLERY INDUSTRY



Contents

1.	Introduction and contacts	P1
2.	Qualifications Pack	P2
3.	OS Units	P3
4.	Glossary of Key Terms	.P26
5.	Nomenclature of QP & NOS	.P28

Occupational Standards(OS)?

What are

- OS describe what individuals need to do, know and understand in order to carry out a particular job role or function
- performance standards that individuals must achieve when carrying out functions in the workplace, together with specifications of the underpinning knowledge and understanding

Contact Us:

GJSCI, Mumbai

E-mail: coo@gjsci.org



Introduction

Qualifications Pack-Gemstone Girdle Polisher

SECTOR: GEMS & JEWELLERY

SUB-SECTOR: Gemstone Processing

OCCUPATION: Faceting and Polishing

REFERENCE ID: G&J/Q6703

ALIGNED TO: NCO-2004/7313.60

Gemstone Girdle Polisher: The girdle polisher provides finish to the girdle of the faceted and polished stone to bring out the colour and lustre of that part.

Brief Job Description: The individual works with high-speed rotating machines with metal scaifes and buffs to produce a fully finished stone.

Personal Attributes: The job requires the individual to have: attention to details; good eyesight; steady hands; ability to work in a process driven team and for long hours in sitting position with a lot of patience and in high machine-generated noise environment. The individual must also be able to use problem solving skills in order to avert machine failures, and avoid errors and hazards.





Qualifications Pack Code	G&J/Q6703		
Job Role	Gemstone Girdle Polisher		
Credits(NVEQF/NVQF/NSQF)	TBD	Version number	1.0
Sector	Gems & Jewellery	Drafted on	06/06/13
Sub-sector	Gemstone Processing	Last reviewed on	30/07/13
Occupation	Gemstone Faceting &Polishing	Next review date	15/07/15

Job Role	Girdle Polisher		
Role Description	Providing finish to girdle of faceted and polished gemstone in order to enhance its colour and lustre		
NVEQF/NVQF level	3		
Minimum Educational Qualifications Maximum Educational Qualifications	Preferably 10 th standard passed		
Training	Not applicable		
Experience	Not applicable		
	Compulsory:		
	1. G&J/N6601Dop the gemstone		
	2. <u>G&J/N6703 Polish the girdle of faceted gemstone</u>		
Applicable National Occupational	3. <u>G&J/N9920 Maintain IPR at work</u>		
Standards (NOS)	4. <u>G&J/N9921 Coordinate with colleagues</u>		
	5. <u>G&J/N9924 Maintain safety at work</u>		
	Optional:		
	Not applicable		
Performance Criteria	As described in the relevant OS units		

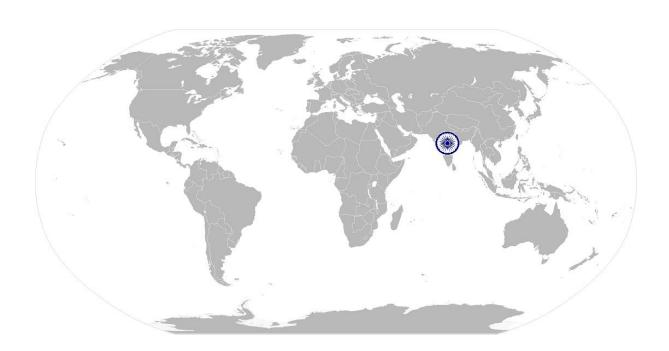






Dop the gemstone

National Occupational Standard



Overview

This unit is about fixing the stone securely on a dop stick, metal or wooden, in order to prepare it for pre-shaping, faceting or polishing.







Dop the gemstone

Unit Code	G&J/N6601	
Unit Title (Task)	Dop the gemstone	
Description	This OS unit is about fixing the rough-cut or pre-shaped gemstone securely on the dop for pre-shaping, faceting or polishing	
Scope	This unit/task covers the following:	
	Receive the bagged stones from supervisor match the stone type, weight and number as mentioned on the bag check the assortment of stones for shape, size, softness understand the plan for the stone as per job sheet for stone to be aligned Fix the stone on dop as per job sheet decide on the side of the stone to be placed on dop such as crown, pavilion, table or girdle decide on whether to use lac or wax for fixing decide on the type of dop to be used, metal or wooden place the stone at an angle as per plan centre the base of the stone align the stone with the dop attach the dop with the stone by heating the lac or wax Return prepared dop to supervisor ensure timely delivery return damaged gemstone Report problems related to dops and tools shortage reasons for anticipated delays that may adversely affect delivery Interact with superior or facet maker or pre-shaper to receive instructions and materials from reporting supervisor discuss alignment and work process with facet maker, polisher or pre-shaper	
Performance Criteria	• •	
Element Fixing stone on dop	Performance Criteria To be competent, the user/individual on the job must be able to:	
TAMIS STONE ON HOP	PC1. accurately align the stone PC2. make correct selection of appropriate dop and material for fixing PC3. maintain appropriate level of heating so that stone does not change colour PC4. achieve scratch-free doping PC5. achieve secure setting	
Productivity To be competent, the user/individual on the job must be able to: PC6. make timely delivery to facet maker or shaper		

PC7. achieve number of dops prepared per day as per target given







G&J/N6601	Dop the gemstone					
	PC8. deliver damage-free output with minimum hazards					
Knowledge and Understanding (K)						
A. Organizational Context	The user/individual on the job needs to know and understand: KA1. company's policies on: acceptable limits of stone loss, incentives, delivery standards, safety and hazards, integrity and IPR, and personnel management KA2. work flow involved in gemstone processing of company KA3. importance of the individual's role in the workflow KA4. reporting structure					
B. Technical Knowledge	 The user/individual on the job needs to know and understand: KB1. different types of stones, the family of stone and their properties, particularly, with respect to heat and pressure sensitivity KB2. uses of different qualities of wax and lac for fixing, their merits and demerits KB3. potential work hazards, particularly, when using heating lamps 					
Skills (S) [Optional]						
A. Core Skills/	Basic reading and writing skills					
Generic Skills	The user/ individual on the job needs to know and understand how to: SA1. read notes, signs and instructions on job sheet SA2. read company rules and compliance documents required to complete the work					
	Geometry skills					
	The user/individual on the job needs to know and understand: SA3. how to assess accuracy of alignment and measure symmetry SA4. importance of accurately aligned doping for faceting or shaping					
	Teamwork and multitasking					
	The user/individual on the job needs to know and understand how to: SA5. share work load when multiple deliverables are required SA6. deliver the dop to next work process on time					
B. Professional Skills	Understanding gemstones					
	The user/individual on the job needs to know and understand how to: SB1. read the stone type, the family it belongs to and its properties SB2. assess the required thickness and spread SB3. visualise and map the final form of the stone					
	Using tools and machines					
	The user/individual on the job needs to know and understand how: SB4. to use the correct type of dop, e.g., metal or wooden for the process involved SB5. to use the heating lamp for secure fixing and without damaging the stone SB6. to work in a safe environment, i.e., without injuries					







G&J/N6601	Dop the gemstone
	Reflective thinking
	The user/individual on the job needs to know and understand how to:
	SB7. improve work processes or greater productivity
SB8. maintain good posture while working in sitting position for long h	
	Critical thinking
	The user/individual on the job needs to know and understand how to:
	SB9. anticipate process disruption and reasons for delay







Dop the gemstone

NOS Code		G&J/N6601	
Credits(NVEQF/NVQF/NSQF)	TBD	Version number	1.0
Industry	Gems & Jewellery	Drafted on	06/06/13
Industry Sub-sector	Gemstone Processing	Last reviewed on	30/07/13
		Next review date	15/07/15



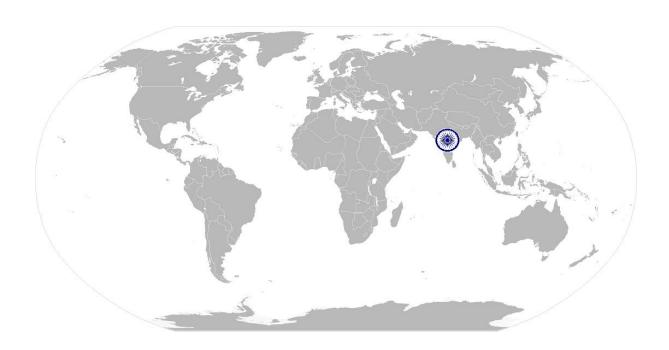






Polish the girdle of gemstone

National Occupational Standard



Overview

This unit is about providing finish, shine and lustre by grinding and buffing to the girdle of a faceted gemstone.







Polish the girdle of gemstone

Unit Code	G&J/N6703
Unit Title	Polish the girdle of faceted gemstone
(Task) Description	This OS unit is about providing finish to the girdle of the faceted gemstone by grinding
•	and buffing
Scope	This unit/task covers the following:
	Receive bag of faceted gemstones from supervisor
	match the stone type, weight and number as mentioned on the bag
	 check shape, size and facet of stone for polishing as per job sheetfor symmetry
	and colour defects and potential problems in polishing process
	understand the permitted level of stone loss
	Polish the girdle of gemstone
	 understand the type of stone to be polished such as soft or hard, transparent or translucent or opaque
	assess the angles at which the girdle of doped stones have to be polished to
	achieve the brilliance and colour as per job sheet
	 select the scaife and powdered lap to be used for the stone type such as steel, diamond
	level the scaife or faceting mill
	use angle indexing to polish the girdle
	 use water jet to reduce adverse effect of overheating of stone, such as change of colour or breakage
	 select the buffing plate to be used for the stone type such as cloth, wool, wood
	according to the stone hardness and colour changing properties and polish
	calibrate the girdle-polished gemstone as per job sheet and allowed losses
	Return to supervisor:
	the polished and counted stones for quality check
	any damaged stones
	Report problems related to:
	machine failure
	shortage of dops, powder/ laps
	reasons for anticipated delays that may adversely affect delivery
	Interact with superior or polisher or QC department to:
	 receive instructions and materials from reporting supervisor
	give feedback to supervisor or facet maker on any specific stone handling
	requirement
	rework based on feedback from Quality Control department







Polish the girdle of gemstone

Performance Criteria(PC) w.r.t. the Scope				
Element	Performance Criteria			
Polishing girdle of gemstone	To be competent, the user/ individual on the job must be able to: PC1. bring out sharpness of edges of girdle clearly PC2. maintain shape and size of the faceted stone PC3. Accurately calibrate of shape and size of girdle achieved PC4. avoid harm to facets that were previously created are harmed PC5. select correct angle for girdle polishing PC6. achieve sparkle or shine or finish as per job sheet or plan PC7. accurately use of angle-indexing PC8. use correct lap, powder and buff PC9. achieve accurate calibration PC10. achieve maximum number of QC okayed girdle polished gemstones			
Productivity	To be competent, the user/ individual on the job must be able to: PC11. achieve the number of girdles polished per day against target given PC12. deliver scratch-less facets with brilliance level as per job sheet PC13. maintain, stone loss within prescribed limits, particularly, in precious stones			
Handling problems	To be competent, the user/ individual on the job must be able to: PC14. deliver polished stone in time by reporting problems faced or anticipated well in advance			
Knowledge and Unders	standing (K)			
A. Organizational Context	The user/individual on the job needs to know and understand: KA1. company's policies on: acceptable limits of stone loss, incentives, delivery standards, safety and hazards, integrity and IPR, and personnel management KA2. work flow involved in gemstone processing of company KA3. importance of the individual's role in the workflow KA4. reporting structure			
B. Technical Knowledge	 The user/individual on the job needs to know and understand: KB1. the process of girdle faceting KB2. basic Gemmology and properties of different stones KB3. different types of stones such as precious, semi-precious, synthetic KB4. market value of stone to understand the rationale for different acceptable levels of stone loss KB5. origin of the stone, i.e., which mine, particularly, precious stones to read the softness/ hardness as developed from precedence of use KB6. angle-indexing on polishing machine for achieving maximum clarity and brilliance in girdle of stone 			







Polish the girdle of gemstone

Skil	ls (S) [Optional]	2 onthe greate of generone
A.	Core Skills/	Basic reading and writing skills
	Generic Skills	The user/ individual on the job needs to know and understand how to: SA1. read height, weight, dimensions of the stones facetsas given on job sheets SA2. read company rules and compliance documents required to complete the work
		Calculation and geometry skills
		The user/individual on the job needs to know and understand how to: SA3. assess the angle indexing required
		SA4. maintain symmetry of facets while polishing the stone girdle
		Teamwork and multi-tasking
		The user/individual on the job needs to know and understand how to: SA5. share work load when multiple deliverables are required SA6. deliver the stone to next work process on time
В.	Professional Skills	Reading the design or plan for the stone
		The user/individual on the job needs to know and understand how to: SB1. convert the stone plan on job sheet to a brilliant stone using polishing mill SB2. spot difficulties with respect to practicality of plan or facets created Using tools and machines The user/individual on the job needs to know and understand how:
SB3. to polish stones on SB4. the polishing mill w SB5. many different type or steel or the grits SB6. to use water jet and SB7. to use different type		or steel or the grits SB6. to use water jet and keep the stone cool SB7. to use different types of buff for different stone types such as wool, wood, and
		leather and buffing powders such as chrome oxide SB8. to work in a safe environment, i.e., without injuries
		Reducing stone loss
		The user/individual on the job needs to know and understand how: SB9. to report stone losses via documentation as per company policy SB10. to minimise stone loss below the prescribed limits SB11. to report any incidents of high stone loss SB12. to follow company's policies on stone fragments SB13. to suggest improvements in order to reduce stone loss limits Reflective thinking The user/individual on the job needs to know and understand how to: SB14. improve work processes or greater productivity SB15. maintain good posture while working in sitting position for long hours







G&J/N6703 Polish the girdle of gemstone

0 007110705	i onsh the grade of genistone		
Critical thinking			
	The user/individual on the job needs to know and understand how to:		
	SB16. spot process disruption and reasons for delay		







Polish the girdle of gemstone

NOS Code	G&J/N6703		
Credits(NVEQF/NVQF/NSQF)	TBD	Version number	1.0
Industry	Gems & Jewellery	Drafted on	06/06/13
Industry Sub-sector	Gemstone Processing	Last reviewed on	30/07/13
		Next review date	15/07/15

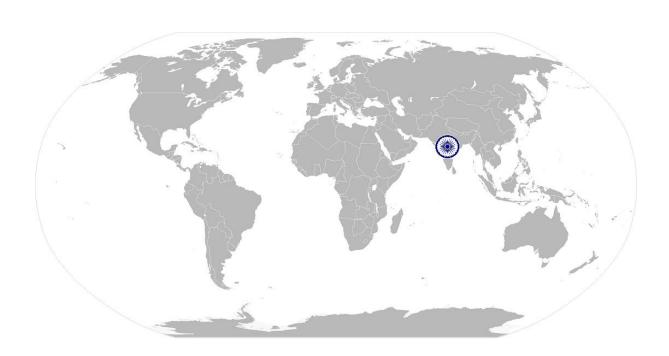






Maintain IPR at work

National Occupational Standard



Overview

This unit is about respecting intellectual property rights of the company's products and designs.



National Occupational Standards



G&J/N9920

Maintain IPR at work

Unit Code	G&J/N8001	
Unit Title (Task)	Maintain IPR of company	
Description	This OS unit is about protecting company's Intellectual Property Rights	
Scope	This unit/task covers the following:	
	Protect company's Intellectual Property Rights (IPR)	
	to prevent leak of new designs/ plans to competitors by reporting on time	
	 to be aware of any of company's product, process or design patents to report IPR violations observed in the market, to supervisor or company 	
	heads	
Performance Criteria(P	C) w.r.t. the Scope	
Element	Performance Criteria	
Reducing stone loss	To be competent, the user/individual on the job must:	
and maintaining IPR	PC1. be aware of patents and IPR	
	PC2. not be involved in IPR violations	
Knowledge and Unders	tanding (K)	
A. Organizational	The user/individual on the job needs to know and understand:	
Context	KA1. company's policies on: integrity, IPR and personnel management	
	KA2. work flow involved in gemstone processing of company	
	KA3. importance of the individual's role in the organisation	
	KA4. reporting structure	
B. Technical	The user/individual on the job needs to know and understand:	
Knowledge	KB1. patents and IPR laws	
	KB2. how IPR protection is important for competitiveness of a company	
	KB3. market trends	
Skills (S) [Optional]		
A. Core Skills/	Communication skills	
Generic Skills	The user/ individual on the job needs to know and understand how to:	
	SA1. effectively communicate any observed IPR violations or order leaks	
B. Professional Skills	Decision making	
	The user/individual on the job needs to know and understand:	
	SB1. when and how to report potential sources of violations	
	Reflective thinking	
	The user/individual on the job needs to know and understand how to:	
	SB2. learn from past mistakes and report IPR violations on time	







Maintain IPR at work

G&3/11/7/20	Manitani ii K at work	
	Critical thinking	
	The user/individual on the job needs to know and understand how to:	
	SB3. spot signs of violations and alert authorities in time	







Maintain IPR at work

NOS Code	G&J/N9920		
Credits(NVEQF/NVQF/NSQF)	TBD	Version number	1.0
Industry	Gems & Jewellery	Drafted on	06/06/13
Industry Sub-sector	Gemstone Processing	Last reviewed on	30/07/13
		Next review date	15/07/15



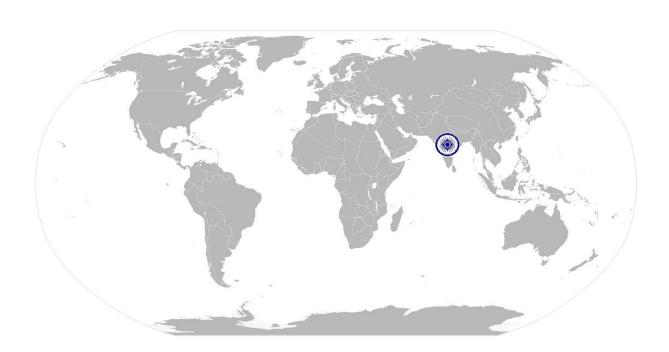






Coordinate with colleagues

National Occupational Standard



Overview

This unit is about team work and level of communication with colleagues or clients. It determines the ability to work as a team member, share work and multi-task in order to achieve the required deliverables on schedule.







Coordinate with colleagues

Unit Code	G&J/N9921	
Unit Title (Task)	Coordinate with colleagues and seniors	
Description	This OS unit is about communicating with colleagues and seniors in order to achieve smooth and hazard-free work flow	
Scope	 smooth and hazard-free work flow This unit/task covers the following: Interact with supervisor to: receive work instructions and raw materials from reporting supervisor communicate to reporting supervisor about process-flow improvements, product defects received from previous process, repairs and maintenance of tools and machinery as required communicate any potential hazards or expected process disruptions handover completed work to supervisor Interact with colleagues within and outside the department to: work as a team with colleagues and share work as per their or own work load and skills work with colleagues of other departments communicate an discuss work flow related difficulties in order to find solutions with mutual agreement receive feedback from QC and rework in order to complete work on time 	
Performance Criteria(P	C) w.r.t. the Scope	
Element	Performance Criteria	
Interaction with supervisor	To be competent, the user/individual on the job must: PC1. understand the work output requirements PC2. comply with company policy and rule PC3. deliver quality work on time as required by reporting any anticipated reasons for delays	
Interactions with	To be competent, the user/individual on the job must:	
colleagues and other	PC4. put team over individual goals	
departments Knowledge and Unders		
A. Organizational Context	The user/individual on the job needs to know and understand: KA1. company's policies on personnel management KA2. work flow involved in gemstone processing of company KA3. importance of the individual's role in the workflow KA4. reporting structure	







G&J/N9921 Coordinate with colleagues

В.	Technical Knowledge	The user/individual on the job needs to know and understand how to: KB1. communicate effectively KB2. build team coordination	
Sk	ills (S) [Optional]		
A.	Core Skills/ Generic Skills	Teamwork and multitasking The individual on the job needs to know and understand: SA1. importance of sharing work load as required SA2. significance of delivering product to next work process on time	
В.	Professional Skills	The individual on the job needs to know and understand: SB1. potential areas of disruptions to work process and report the same SB2. when to report to supervisor and when to deal with a colleague individually, depending on the type of concern	
Reflective thinking The individual on the job needs to know and understand how SB3. improve work processes Critical thinking		The individual on the job needs to know and understand how to: SB3. improve work processes Critical thinking The individual on the job needs know and understand how to:	







Coordinate with colleagues

NOS Code	G&J/N9921		
Credits(NVEQF/NVQF/NSQF)	TBD	Version number	1.0
Industry	Gems & Jewellery	Drafted on	06/06/13
Industry Sub-sector	Gemstone Processing	Last reviewed on	30/07/13
		Next review date	15/07/15

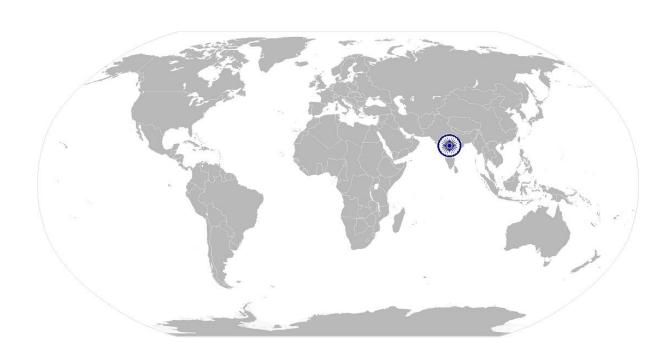






Maintain safety at work

National Occupational Standard



Overview

This unit is about commitment towards reporting potential hazards, taking preventive measures to contain accidents in order to make the work environment safe for self and colleagues and maintaining a clean working environment.







Maintain safety at work

Unit Code	G&J/N9924
Unit Title (Task)	Maintain safety at work
Description	This OS unit is about being aware of, communicating and taking steps towards minimizing potential hazards and dangers of accidents on the job and maintaining a clean work environment
Scope	This unit/task covers the following:
	 Understand potential sources of accidents to avoid accidents related to use of potentially dangerous chemicals, sharp tools, hazards from machines such as laser sawyer, heating lamps, rotating scaife and lap
	Use safety gear to avoid accidents
	wear safety gear such as goggles, mask, gloves, ear plugs
	Keep the work environment clean and organised
	keep the work station, machine, tools clean
	keep all the tools in an organised manner
	not litter or spit on work premises
	Communicate to reporting supervisor about:
	process flow improvements that can reduce anticipated or repetitive hazards
	mishandling of tools, machines or hazardous materials
	electrical problems that could result in accident
Performance Criteria(P	C) w.r.t. the Scope
Element	Performance Criteria
Communicating	To be competent, the user/individual on the job must:
potential accident	PC1. spot and report potential hazards on time
points	PC2. follow company policy and rules regarding use of hazardous materials PC3. deliver quality work on time as required by reporting any anticipated reasons for delays
Using safety gear	To be competent, the user/individual on the job must:
	PC4. use or wear safety gear as per the rules of the company
Cleanliness and	To be competent, the user/individual on the job must: PC5. clean the work station
hygiene	PC5. clean the work station PC6. organise tools and equipment in use
	reo. Organise tools and equipment in use







Maintain safety at work

Knowledge and Understanding (K)			
A. Organizational Context	The user/individual on the job needs to know and understand: KA1. company's policies on: stone collection, safety and hazards and personnel management KA2. work flow involved in gemstone processing of company KA3. importance of the individual's role in the workflow KA4. reporting structure		
B. Technical Knowledge	The user/individual on the job needs to know and understand: KB1. how different chemicals react and the danger involved KB2. how to use machines and tools without suffering bodily harm		
Skills (S) [Optional]			
A. Core Skills/ Generic Skills	Communication skills The individual on the job needs to know and understand how to: SA1. effectively communicate the danger		
	Organising skills		
	The individual on the job needs to know and understand how to: SA2. keep all the tools in an organised manner so as to find them quickly SA3. keep the work environment clean		
B. Professional Skills	Decision making		
	The individual on the job needs to know and understand how to: SB1. report potential sources of danger SB2. follow prescribed procedure in the event of an accident SB3. avoid an accident by wearing appropriate safety gear		
	Reflective thinking		
	The individual on the job needs to know and understand how to: SB4. learn from past mistakes regarding use of hazardous machines or chemicals		
	Critical thinking		
	The individual on the job needs to know and understand how to: SB5. spot dangers SB6. organise tools so as the work process is smooth		
	Decision making		
	The individual on the job needs to know and understand how to: SB7. report potential sources of danger SB8. follow prescribed procedure in the event of an accident		







Maintain safety at work

NOS Code	G&J/N9924		
Credits(NVEQF/NVQF/NSQF)	TBD	Version number	1.0
Industry	Gems & Jewellery	Drafted on	06/06/13
Industry Sub-sector	Gemstone Processing	Last reviewed on	30/07/13
		Next review date	15/07/15





Keywords /Terms	Description
Sector	Sector is a conglomeration of different business operations having similar business and interests. It may also be defined as a distinct subset of the economy whose components share similar characteristics and interests.
Sub-sector	Sub-sector is derived from a further breakdown based on the characteristics and interests of its components.
Occupation	Occupation is a set of job roles, which perform similar/ related set of functions in an industry.
Function	Function is an activity necessary for achieving the key purpose of the sector, occupation, or an area of work, which can be carried out by a person or a group of persons. Functions are identified through functional analysis and form the basis of OS.
Sub-function	Sub-functions are sub-activities essential to fulfil the achieving the objectives of the function.
Job role	Job role defines a unique set of functions that together form a unique employment opportunity in an organisation.
Occupational Standards (OS)	OS specify the standards of performance an individual must achieve when carrying out a function in the workplace, together with the knowledge and understanding they need to meet that standard consistently. Occupational Standards are applicable both in the Indian and global contexts.
Performance Criteria	Performance criteria are statements that together specify the standard of performance required when carrying out a task.
National Occupational Standards (OS)	NOS are occupational standards which apply uniquely in the Indian context.
Qualifications Pack (QP)	QP comprises the set of OS, together with the educational, training and other criteria required to perform a job role. A QP is assigned a unique qualifications pack code.
Unit Code	Unit code is a unique identifier for an Occupational Standard, which is denoted by an 'N'
Unit Title	Unit title gives a clear overall statement about what the incumbent should be able to do.
Description	Description gives a short summary of the unit content. This would be helpful to anyone searching on a database to verify that this is the appropriate OS they are looking for.
Scope	Scope is a set of statements specifying the range of variables that an individual may have to deal with in carrying out the function which have a critical impact on quality of performance required.
Knowledge and Understanding	Knowledge and understanding are statements which together specify the technical, generic, professional and organisational specific knowledge that an individual needs in order to perform to the required standard.
Organisational Context	Organisational context includes the way the organisation is structured and how it operates, including the extent of operative knowledge managers have of their relevant areas of responsibility.
Technical Knowledge	Technical knowledge is the specific knowledge needed to accomplish specific designated responsibilities.
Core Skills/ Generic	Core skills or generic skills are a group of skills that are the key to learning





Skills	and working in today's world. These skills are typically needed in any work environment in today's world. These skills are typically needed in any work environment. In the context of the OS, these include communication related skills that are applicable to most job roles.
Keywords /Terms	Description
NOS	National Occupational Standard(s)
NVQF	National Vocational Qualifications Framework
NSQF	National Qualifications Framework
NVEQF	National Vocational Education Qualifications Framework
QP	Qualifications Pack

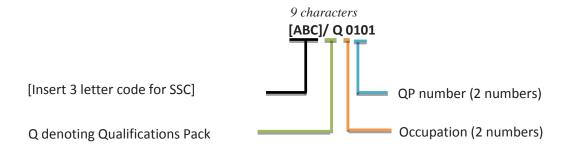




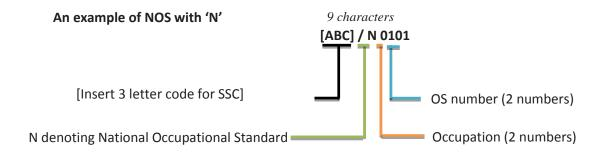
Annexure

Nomenclature for QP and NOS

Qualifications Pack



Occupational Standard



Back to top...





The following acronyms/codes have been used in the nomenclature above:

Sub-sector	Range of Occupation numbers
Handmade gold and gems-set jewellery	01-20
Cast and diamond-set jewellery	21-40
Diamond processing	41-60
Gemstone processing	61-80
Jewellery retailing	81-98

Sequence	Description	Example
Three letters	Industry name	G&J
Slash	/	/
Next letter	Whether Q Por N OS	N
Next two numbers	Occupation code	01
Next two numbers	OS number	01





CRITERIA FOR ASSESSMENT OF TRAINEES

Job Role Gemstone Girdle Polisher

Qualification Pack Gemstone Girdle Polisher

Sector Skill Council _ Gems & Jewellery

To pass the Assessment, a candidate needs to score 50% in Theory and 70% in Practical

Assessment Strategy			Marks Allocation		
NOS	Elements	Performance Criteria	Total	Theory	Practical
1. G&J/N6601 Dop the gemstone	Fixing stone on dop	PC1. accurately align the stone	4	1	3
		PC2. make correct selection of appropriate dop and material for fixing	4	1	3
		PC3. maintain appropriate level of heating so that stone does not			
		change colourPC4. achieve scratch-free doping	4	1	3
		PC4. achieve scratch-free doping	3	0	3
		PC5. achieve secure setting	4	1	3
	Productivity	PC6. make timely delivery to facet maker or shaper	2	0	2
		PC7. achieve number of dops prepared per day as per target given	2	0	2
		PC8. deliver damage-free output with minimum hazards	2	0	2
			25	4	21
	Polishing girdle of gemstone	PC1. bring out sharpness of edges of girdle clearly	5	1	4
		PC2. maintain shape and size of the faceted stone	5	1	4
		PC3. Accurately calibrate of shape and size of girdle achieved	5	1	4
i		PC4. avoid harm to facets that were previously created are harmed	4	0	4
		PC5. select correct angle for girdle polishing	5	1	4
		PC6. achieve sparkle or shine or finish as per job sheet or plan	4	0	4
		PC7. accurately use of angle-indexing	5	1	4
2. G&J/N6703 Polish the girdle of gemstone		PC8. use correct lap, powder and buff	5	1	4
2. Gas/No/ of Folian the girdle of germstone		PC9. achieve accurate calibration	2	0	2
		PC10. achieve maximum number of QC okayed girdle polished			
		gemstones	2	0	2
	Productivity	PC11. achieve the number of girdles polished per day against target			
		given	2	0	2
		PC12. deliver scratch-less facets with brilliance level as per job sheet	2	0	2
		PC13. maintain, stone loss within prescribed limits, particularly, in			
		precious stone	2	0	2





	Handling problems	PC14. deliver polished stone in time by reporting problems faced or		0	0
		anticipated we in advance	2	0	2
			50	6	44
3. G&J/N8001 Maintain IPR at work	Reducing stone loss	PC1. be aware of patents and IPR	2	2	0
		PC2. not be involved in IPR violations	1	1	0
			3	3	0
	Interaction with	PC1. understand the work output requirements	4	0	4
4.G&J/N9921 Coordinate with others		PC2. comply with company policy and rule	1 1	1	0
		PC3. deliver quality work on time as required by reporting any			
		anticipated reasons for delays	3	0	3
	Interactions with	PC4. put team over individual goals	1	1	0
	colleagues and				
	otherdepartments	PC5. resolve conflicts and multi-task	1 1	1	0
		T CO. TOCOTTO COMMICIO CITA MAIA LCON	10	3	7
	Communicating	PC1. spot and report potential hazards on time	1	1	0
		PC2. follow company policy and rules regarding use of hazardous			
		materials	3	1	2
		PC3. deliver quality work on time as required by reporting any			
5. G&J/N9924 Maintain safe work environment		anticipated reasons for delays	1	1	0
	Using safety gear	PC4. use or wear safety gear as per the rules of the company	3	1	2
	Cleanliness and	PC5. clean the work station	2	0	2
	hygiene				
		PC6. organise tools and equipment in use	2	0	2
			12	4	8
		Total		20	80
		Grand Total	1	100	